

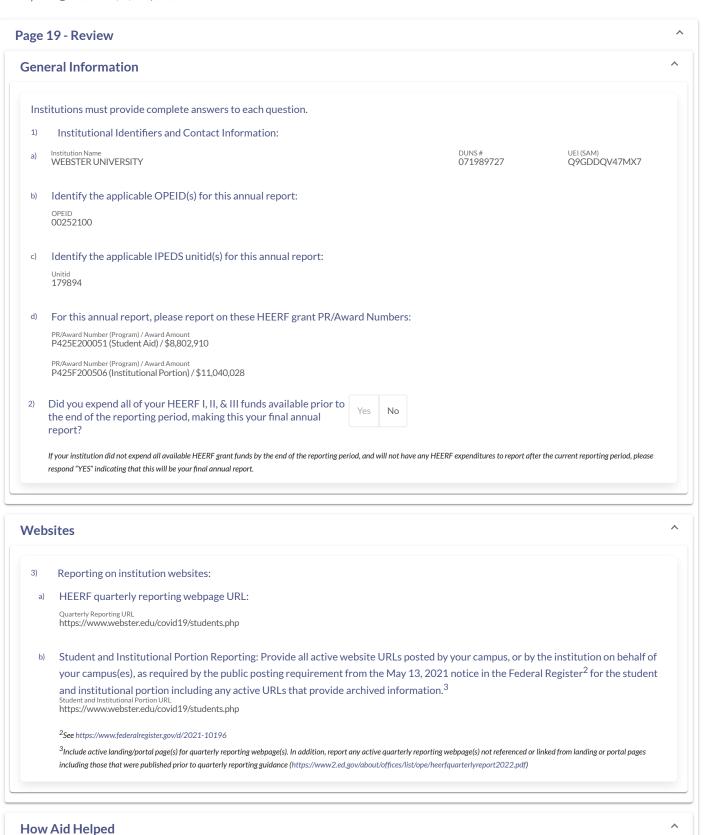
ESF / ESF Reporting / HEER - 071989727 - Year Three - Page 19 - Review

HEER

Submitter

Recipient Reporting Data Collection - Year Three

Submitted: younkell@webster.edu - 3/24/2023, 5:02:56 PM



Strongly disagree	Disagree	Neutral	Agree	Strongly agree	N/A	Unable to De	etermine				
	213061.00		718.00	011 011 131 14 14 14 14 14 14 14 14 14 14 14 14 14	,	oriable to B					
b) HEERF en	abled my ir	nstitution	to keep	student net pri	ces sin	nilar to pre-	panden	ic levels			
Strongly disagree	Disagree	Neutral	Agree	Strongly agree	N/A	Unable to De	etermine				
Net price refers to co			their familie	es and is calculated by	adding t	uition, fees, book	cs, supplies,	and living costs and s	ubtracting grant a	nd/or scholarship ai	id (e.g., Pell grants
c) HEERF en	ıabled my ir	nstitution	to keep	students enrol	led by	providing th	nem wit	n electronic dev	ices and Inte	rnet access	
Strongly disagree	Disagree	Neutral	Agree	Strongly agree	N/A	Unable to De	etermine				
	nabled my ir direct finar			students enrol udents	led wh	o were at ri	sk of dr	opping out due	to pandemic	related facto	rs by
Strongly disagree	Disagree	Neutral	Agree	Strongly agree	N/A	Unable to De	etermine				
	nabled my ir ment due to			faculty, staff, en ed factors	mploye	ees, and con	tractor	at full salary le	vels who we	re at risk of	
Strongly disagree	Disagree	Neutral	Agree	Strongly agree	N/A	Unable to De	etermine				
f) HEERF en	nabled my ir	nstitution	to purcl	nase COVID tes	sts. hea	alth screeni	ng, and	he healthcare r	needed to he	p students ar	nd faculty
	,		'		,		0,				
Strongly disagree	Disagree	Neutral	Δστρρ	Strongly agree	Ν/Δ	Unable to De	etermine				
Strongly disagree	Disagree	Neutral	Agree	Strongly agree	N/A	Unable to De	etermine				
Strongly disagree	Disagree	Neutral	Agree	Strongly agree	N/A	Unable to De	etermine				
		Neutral	Agree	Strongly agree	N/A	Unable to De	etermine				
Strongly disagree Determina		Neutral	Agree	Strongly agree	N/A	Unable to Do	etermine				
Determina How did yo	tion	on deterr	nine whi	Strongly agree	ceived	emergency	financia	l aid grants to s			ch student
Determina How did yo	tion our institution	on detern	nine whi if any of	ich students rec	ceived	emergency	financia	l aid grants to s			ch student
Determina How did yo would rece Did you ask	tion our institution of the students to	on detern indicate papply fo	nine whi if any of r funds?	ich students rec the following s	ceived ttrategi	emergency es were use	financia ed at lea	l aid grants to s			ch student
Determina How did yo would rece Did you ask	tion our institution of the students to	on detern indicate papply fo	nine whi if any of r funds?	ich students rec the following s	ceived ttrategi	emergency es were use	financia ed at lea	l aid grants to s			ch student
Determina How did you would rece Did you ask i) Did you u student's	tion our institution students to see that app emergency	on detern indicate papply for lication to financial	nine whi if any of r funds? o determ aid grar	ich students rec the following s	ceived trategi t of a	emergency es were use Yes	financia ed at lea No	l aid grants to s st once during t			ch student
Determina How did you would rece Did you ask i) Did you u student's	tion our institution students to see that app emergency	on detern indicate papply for lication to financial	nine whi if any of r funds? o determ aid grar	ich students red the following s nine the amoun nt?	ceived trategi t of a	emergency es were use Yes	financia ed at lea No	l aid grants to s st once during t			ch student

No

No

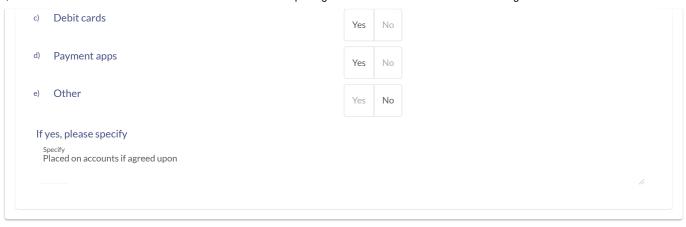
Yes

Health care

Child care

g) Transportation	Yes	No		
h) Lost income (e.g., Loss of Employment/Reduced Income)	Yes	No		
i) Other	Yes	No		
2) Did your application require students to submit supporting documentation of their needs or difficulty meeting expenses?	Yes	No		
Did you use any institutional administrative data (pre-existing data that did not come from a HEERF-specific application form) in determining the amount of funds awarded to students?	Yes	No		
i) Which of these student factors did you prioritize in the grant	deterr	ninatio	on process?	
Enrollment intensity (i.e., full-time/part-time status, number of credits the student is taking, etc.)	Yes	No		
2) Location (i.e., branch campus)	Yes	No		
3) Pell Grant eligibility	Yes	No		
4) FAFSA data elements	Yes	No		
a) Which FAFSA data elements did you use?				
i) FAFSA Family Income	Yes	No		
ii) Estimated Family Contribution	Yes	No		
iii) Independent/Dependent status	Yes	No		
5) On-campus/distance education status	Yes	No		
6) On-campus/off-campus living arrangements	Yes	No		
7) Academic level	Yes	No		
8) Other	Yes	No		
Did your institution use a specific methodology to calculate award amounts that is captured in a flowchart, set of equations, a formula, or other documentation?	Yes	No		
				_
Distribution				
How did your institution distribute the emergency financial aid gr	ants t	ctud	ents?	
How did your institution distribute the emergency financial aid gi	ants to	stude	 	

b) Electronic funds transfer / Direct deposit



Emergency Grants - Guidance

7) Did your institution provide any instructions, directions, or guidance to students (e.g., FAQs) about the emergency financial aid grants upon disbursement?



Upload PDF/MS Word document instructions, directions, or guidance. Include screenshots of relevant websites

The grantee has uploaded 5 file(s) in response to this question.

File Name	Size	Last Modified
heerf ad.pdf	389.6 KB	3/24/2023, 1:28:36 PM
heerf appeal form.pdf	1.1 MB	3/24/2023, 1:28:36 PM
heerf application notice.pdf	106.4 KB	3/24/2023, 1:28:36 PM
heerf application.pdf	1.1 MB	3/24/2023, 1:28:37 PM
heerf poster.pdf	242.7 KB	3/24/2023, 1:28:36 PM

Emergency Grants - Counts, Student, and Institution Funds



8) What percentage of students received emergency grants and how much did students receive in emergency grants by fund type and student type?

Note: Institutions must provide complete answers to each question.

a) Complete the following table:

When IPEDS definitions apply (categories labeled with "(IPEDS categories)" in the form), use the same category for each student that is used to report to IPEDS. For the second and third annual HEERF reports (reporting on calendar years 2021 and 2022 in early 2022 and early 2023 respectively), if a student is not reported to IPEDS, for example because they are not enrolled for credit in courses that could lead to an award, then report that student under "Students not categorized in IPEDS." In the fourth, and fifth annual HEERF reports "Students not categorized in IPEDS" will no longer be an option in the form and institutions will need to track all of their students (regardless of if they would be included in IPEDS enrollment counts) and categorize them using the IPEDS classification methodology

Emergency Financial Aid Grants Awarded to Students: Report only disbursements related to Emergency Financial Aid Grants including using those grants to satisfy outstanding accounts. Any disbursements unrelated to Emergency Financial Aid Grants should not be included in the reported expenditures

	Undergraduate ₆ full-time ₈ Pell grant recipients ₉	Undergraduate ₆ full-time ₈ Non- Pell grant recipients ₁₀	Undergraduate ₆ part-time Pell grant recipients	Undergraduate ₆ part-time Non- Pell grant recipients	Graduate full-time recipients	Graduate part-time recipients	Other ₇	Total
Number of Students How many students were enrolled? (unduplicated count for the reporting period)	Number 818	Number 1,815	Number 108	Number 449	Number 2,091	Number 4,088	Number 0	Total 9,369
Number of HEERF Student Recipients – Emergency	Number 342	Number 617	Number 25	Number 53	Number 446	Number 564	Number 0	Total 2,047

	Undergraduate ₆ full-time ₈ Pell grant recipients ₉	Undergraduate ₆ full-time ₈ Non- Pell grant recipients ₁₀	Undergraduate ₆ part-time Pell grant recipients	Undergraduate ₆ part-time Non- Pell grant recipients	Graduate full-time recipients	Graduate part-time recipients	Other ₇	Total
Grants to Students (unduplicated) How many students received HEERF emergency financial aid grants? (unduplicated across all HEERF sections)								
HEERF (a)(1) Student Aid Portion Amount Disbursed What was the amount disbursed directly to students as Emergency Financial Aid Grants?	Amount \$ 176,800.00	Amount \$316,680.00	Amount \$13,000.00	Amount \$ 26,000.00	Amount \$ 222,580.00	Amount \$ 286,760.00	Amount \$0.00	Total \$1,041,820
HEERF (a)(1) Student Aid Portion Amount Disbursed What was the amount of Emergency Financial Aid Grants applied to satisfy student's outstanding account balance upon receiving affirmative written consent from students to do so? If funds were not used for this purpose, report \$0. Include only amounts that benefited students who directly received Emergency Financial Aid Grants.	Amount \$ 9,321.73	Amount \$ 20,656.67	Amount \$0.00	Amount \$ 14,236.00	Amount \$ 21,890.20	Amount \$ 11,707.50	Amount \$ 0.00	Total \$77,812.1(
HEERF (a)(1) Institutional Portion Amount Disbursed What was the amount disbursed directly to students as Emergency Financial Aid Grants?	Amount \$ 0.00	Amount \$0.00	Amount \$0.00	Amount \$ 0.00	Amount \$ 0.00	Amount \$ 0.00	Amount \$0.00	Total \$0.00
HEERF (a)(1) Institutional Portion Amount Disbursed What was the amount of Emergency Financial Aid Grants applied to satisfy student's outstanding account balances upon receiving affirmative written consent from		Amount \$ 0.00	Amount \$ 0.00	Amount \$ 0.00	Amount \$ 0.00	Amount \$ 0.00	Amount \$ 0.00	Total \$0.00

	Undergraduate ₆ full-time ₈ Pell grant recipients ₉	Undergraduate ₆ full-time ₈ Non- Pell grant recipients ₁₀	Undergraduate ₆ part-time Pell grant recipients	Undergraduate ₆ part-time Non- Pell grant recipients	Graduate full-time recipients	Graduate part-time recipients	Other ₇	Total
students to do so? If								
funds were not used								
for this purpose,								
report \$0. Include								
only amounts that								
benefited students								
who directly								
received Emergency								
Financial Aid								
Grants.								
If funds were used to								
discharge account balances								
as lost revenue using								
institutional funds without								
affirmative written consent,								
do not report here, report in								
9b as unpaid student								
accounts receivable or other student account debts.								

⁶For students in both undergraduate and graduate categories, classify as a graduate student.

Emergency Grants - (a)(2), (a)(3), and (a)(4) Funds

Your institution did not receive an award from these programs.

Emergency Grants - Min/Max, Calculated Totals, and Averages

8) What percentage of students received emergency grants and how much did students receive in emergency grants by fund type and student type?

Note: Institutions must provide complete answers to each question.

a) Complete the following table:

When IPEDS definitions apply (categories labeled with "(IPEDS categories)" in the form), use the same category for each student that is used to report to IPEDS. For the second and third annual HEERF reports (reporting on calendar years 2021 and 2022 in early 2022 and early 2023 respectively), if a student is not reported to IPEDS, for example because they are not enrolled for credit in courses that could lead to an award, then report that student under "Students not categorized in IPEDS." In the third, fourth, and fifth annual HEERF reports "Students not categorized in IPEDS" will no longer be an option in the form and institutions will need to track all of their students (regardless of if they would be included in IPEDS enrollment counts) and categorize them using the IPEDS classification methodology

Emergency Financial Aid Grants Awarded to Students: Report only disbursements related to Emergency Financial Aid Grants including using those grants to satisfy outstanding accounts. Any disbursements unrelated to Emergency Financial Aid Grants should not be included in the reported expenditures

	Undergraduate ₆ full-time ₈ Pell grant recipients ₉	Undergraduate ₆ full-time ₈ Non- Pell grant recipients ₁₀	Undergraduate ₆ part-time Pell grant recipients	Undergraduate ₆ part-time Non- Pell grant recipients	Graduate full-time recipients	Graduate part-time recipients	Other ₇	Total
Minimum and maximum award Minimum (non-zero amount) combined (combined across HEERF funds) amount awarded to any one student who	Amount	Amount	Amount	Amount	Amount	Amount	Amount	Overall Mini
	\$ 520.00	\$ 520.00	\$ 520.00	\$ 520.00	\$ 520.00	\$ 1,860.00	\$ 0.00	\$520.00

 $^{^{7}} Students\ that\ are\ not\ considered\ undergraduate\ or\ graduate\ students, for\ example,\ non-credit\ students.$

 $^{^8 \}mbox{For students}$ who had multiple enrollment intensities, classify as full-time.

⁹Designate the student as a Pell grant recipient if the student was a Pell grant recipient at any time within the applicable reporting period.

¹⁰Includes non-FAFSA filers.

	Undergraduate ₆ full-time ₈ Pell grant recipients ₉	Undergraduate ₆ full-time ₈ Non- Pell grant recipients ₁₀	Undergraduate ₆ part-time Pell grant recipients	Undergraduate ₆ part-time Non- Pell grant recipients	Graduate full-time recipients	Graduate part-time recipients	Other ₇	Total
received any HEERF funds.								
Minimum and maximum award Maximum combined (combined across HEERF funds) amount awarded to any one student who received any HEERF funds.	Amount \$ 5,000.00	Amount \$6,000.00	Amount \$ 520.00	Amount \$ 520.00	Amount \$ 5,044.20	Amount \$ 3,859.00	Amount \$0.00	Overall Maxi \$6,000.00
HEERF Amount of Grants Disbursed What was the amount of grants disbursed to students through all HEERF funds?	Amount \$186,121.73	Amount \$337,336.67	Amount \$13,000.00	Amount \$40,236.00	Amount \$244,470.20	Amount \$298,467.50	Amount \$0.00	Total \$1,119,632
Average HEERF Amount Awarded Among students who received HEERF emergency financial aid grants, what was the average award amount per student?	Amount \$544.22	Amount \$546.74	Amount \$520.00	Amount \$759.17	Amount \$548.14	Amount \$529.20	Amount	Total \$546.96

⁶For students in both undergraduate and graduate categories, classify as a graduate student.

Emergency Grants - Title IV

What percentage of students received emergency grants and how much did students receive in emergency grants by fund type and student type?

Note: Institutions must provide complete answers to each question.

b) Among the students enrolled in your institution, how many were NOT Title IV eligible throughout their enrollment during the reporting period?

Enrolled Students Not Eligible

4,969

Based on the Department's Final Regulations issued on May 14, 2021 (86 FR 26608, available at https://www.federalregister.gov/d/2021-10190), students are not required to be eligible for Title IV student financial aid in order to receive HEERF emergency financial aid grants. Title IV eligibility for this question is based on the number of students for whom the institution has received an Institutional Student Information Record (ISIR) plus the number of students who completed any alternative form developed by the institution. In reporting these data, students should be classified as Title IV eligible if they were determined to be Title IV eligible at any point during the reporting period.

- i) The percentage of students enrolled in your institution who were NOT Title IV eligible throughout their enrollment during the reporting period is Percentage of Enrolled Students Not Eligible 53,04%
- Among students who received emergency financial aid grants, how many were NOT Title IV eligible throughout their enrollment during the reporting period? Students Not Eligible Who Received Grants 695
 - i) The percentage of students who received emergency financial aid grants who were not Title IV eligible throughout their enrollment during the reporting period is

 $^{^{7}}$ Students that are not considered undergraduate or graduate students, for example, non-credit students.

 $^{^{8}\}mbox{For students}$ who had multiple enrollment intensities, classify as full-time.

⁹Designate the student as a Pell grant recipient if the student was a Pell grant recipient at any time within the applicable reporting period.

¹⁰Includes non-FAFSA filers.

Percentage of Students Not Eligible Who Received Grants 33.95%

Emergency Grants - Race/Ethnicity

What percentage of students received emergency grants and how much did students receive in emergency grants by fund type and student type?

Note: Institutions must provide complete answers to each question.

d) What number of students were enrolled, what number received emergency grants, and how much grant aid did the students receive by IPEDS race/ethnicity categories?

Race/Ethnicity (IPEDS categories)	Enrolled student count (unduplicated)	Number of students who received at least one Emergency Financial Aid Grant (unduplicated)	What was the total amount of Emergency Financial Aid Grants disbursed to students through all HEERF funds?	Average HEERF Amount Awarded
American Indian or Alaska Native	Count	Number	Amount	Amount
	21	6	\$ 3,120.00	\$520.00
Asian	Count	Number	Amount	Amount
	373	53	\$ 27,040.00	\$510.19
Black or African American	Count 2,225	Number 636	Amount \$ 354,144.00	Amount \$556.83
Hispanic/Latino	Count	Number	Amount	Amount
	671	138	\$ 73,392.97	\$531.83
Native Hawaiian or Other Pacific	Count	Number	Amount	Amount
Islander	18	1	\$ 520.00	\$520.00
White	Count	Number	Amount	Amount
	4,533	962	\$ 522,785.13	\$543.44
Two or more races	Count	Number	Amount	Amount
	302	89	\$ 46,280.00	\$520.00
Race/ethnicity unknown	Count 1,217	Number 83	Amount \$ 42,640.00	Amount \$513.73
Nonresident alien	Count	Number	Amount	Amount
	9	79	\$ 49,710.00	\$629.24
Students not categorized in IPEDS	Count O	Number O	Amount \$ 0.00	Amount

Emergency Grants - Gender and Age

8) What percentage of students received emergency grants and how much did students receive in emergency grants by fund type and student type?

 $\textbf{Note:}\ Institutions\ must\ provide\ complete\ answers\ to\ each\ question.$

e) What number of students were enrolled, what number received emergency grants, and how much grant aid did the students receive by IPEDS gender categories?

Gender/Age (IPEDS categories)	Enrolled student count (unduplicated)	Number of students who received at least one Emergency Financial Aid Grant (unduplicated)	What was the total amount of grants disbursed to students through all HEERF funds?	Average HEERF Amount Awarded
Men	Count	Number	Amount	Amount
	4,142	670	\$ 367,975.76	\$549.22
Women	Count 5,166	Number 1,374	Amount \$750,096.34	Amount \$545.92
Students not categorized in IPEDS	Count	Number	Amount	Amount
	61	3	\$ 1,560.00	\$520.00

1) What number of students were enrolled, what number received emergency grants and how much grant aid did the students receive by IPEDS age categories?

Institutions should follow IPEDS Fall enrollment guidelines (https://nces.ed.gov/ipeds/use-the-data/survey-components/8/fall-enrollment) for when to capture a student's age. For example, institutions operating on a traditional academic year calendar (semester, trimester, quarter, or 4-1-4) report Fall enrollment as of the institution's official fall reporting date or October 15. Institutions operating on a calendar that differs by program or that enrolls students on a continuous basis (referred to as program reporters) report Fall enrollment as students enrolled any time during the period August 1 and October 31.

Ages 25 and older	Count 6,259	Number 1,074	Amount \$ 580,003.50	Amount \$540.04
Ages 24 and younger	Count	Number	Amount	Amount
	3,056	970	\$ 532,588.60	\$549.06
Age not available in administrative records (e.g., IPEDS, FAFSA, etc.)	Count	Number	Amount	Amount
	54	3	\$ 7,040.00	\$2,346.67

Institu	tional	Expend	litures

9) Institutional expenditures

a) Provide the total amount of HEERF funds expended during the reporting period on each of the following categories:

Providing additional Emergency Financial Aid Grants to students.

Amount in (a)(1) institutional dollars \$0.00

Amount in (a)(2) dollars, if applicable \$0.00

Amount in (a)(3) dollars, if applicable \$0.00

Explanatory Notes

N/A

\$0.00

Using Emergency Financial Aid Grants to cover student outstanding account balances for costs such as debt forgiveness, room, board, tuition, or fees.

Amount in (a)(1) institutional dollars

Amount in (a)(2) dollars, if applicable \$0.00

Amount in (a)(3) dollars, if applicable

\$0.00

Explanatory Notes

Indirect cost recovery/facilities and administrative costs charged on the grants.

Amount in (a)(1) institutional dollars

Amount in (a)(2) dollars, if applicable \$ 0.00

Amount in (a)(3) dollars, if applicable \$ 0.00

Ф 0.00

Explanatory Notes		
Covering the cost of providing add	ditional technology hardware to students, s	uch as laptops or tablets, or covering the added
Amount in (a)(1) institutional dollars \$ 0.00	Amount in (a)(2) dollars, if applicable $\$~0.00$	Amount in (a)(3) dollars, if applicable $$0.00$
Explanatory Notes		
Providing or subsidizing the costs	of high-speed internet to students or facult	ty to transition to an online environment
Amount in (a) (1) institutional dollars	Amount in (a)(2) dollars, if applicable \$ 0.00	Amount in (a)(3) dollars, if applicable \$ 0.00
Explanatory Notes		
subsidizing housing costs to reduc	osts due to dormitory closures or decisions ce housing density; paying for hotels or othe or students who need to leave campus early Amount in (a)(2) dollars, if applicable \$ 0.00	er off-campus housing for students who need to
Explanatory Notes		
Subsidizing food service to reduce operations to accommodate socia		packaged meals, or to add hours to food service
Amount in (a)(1) institutional dollars \$ 0.00	Amount in (a)(2) dollars, if applicable $$0.00$	Amount in (a)(3) dollars, if applicable $$0.00$
Explanatory Notes		
Costs related to operating additic increasing campus hours of opera		g, such as those for hiring more instructors and
Amount in (a)(1) institutional dollars \$ 0.00	Amount in (a)(2) dollars, if applicable $\$~0.00$	Amount in (a)(3) dollars, if applicable $\$0.00$
Explanatory Notes		
under the HEERF (a)(2) programs (ALN 84.425J real property, renovations, or construction relate	. 117-103), signed into law by President Biden on March 15, 2 ; T84.425K; 84.425L; 84.425M). Specifically, IHEs that received to preventing, preparing for, and responding to the coronaving grantees must receive approval for the project from the Depar	2022, expanded the allowable uses of funds for IHEs that received fu yed HEERF (a)(2) grant funds now may expend them on the acquisitic rus. Before commencing any renovations, construction, or real proper tment.
Amount in (a)(2) dollars, if applicable $$0.00$		
		es (such as laboratory equipment or computers) class period and to provide time for disinfectior
Amount in (a)(1) institutional dollars	Amount in (a)(2) dollars if applicable	Amount in (a)(3) dollars if applicable

\$0.00

\$0.00

\$0.00

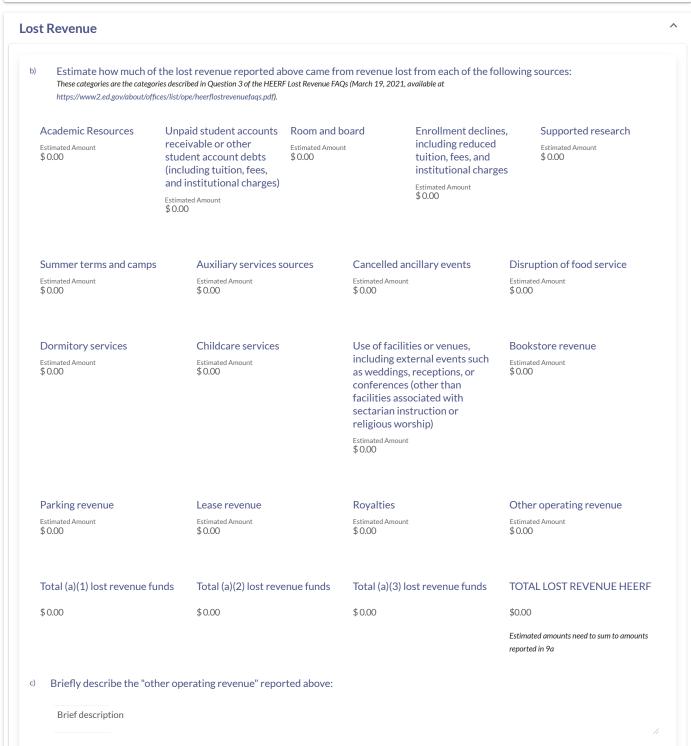
addition to their regular job respo	ing in ordine instruction, or paying additions	I funds to staff who are providing training	in
addition to their regular job respo			
Amount in (a)(1) institutional dollars \$ 0.00	Amount in (a)(2) dollars, if applicable \$0.00	Amount in (a)(3) dollars, if applicable $$0.00$	
Explanatory Notes			
			,
Purchasing, leasing, or renting add or extending open networks to pa	ditional equipment or software to enable dis rking lots or public spaces, etc.	stance learning, or upgrading campus wi-fi	access
amount in (a)(1) institutional dollars 0.00	Amount in (a)(2) dollars, if applicable $\$~0.00$	Amount in (a)(3) dollars, if applicable $\$ 0.00$	
Explanatory Notes			
			/
	actices to monitor and suppress coronavirus here. To the extent that campus safety and operations were no		
Amount in (a)(1) institutional dollars \$ 0.00	Amount in (a)(2) dollars, if applicable $\$~0.00$	Amount in (a)(3) dollars, if applicable $$0.00$	
Explanatory Notes			
			/
	ancial aid applicants about the opportunity member or independent student, or other c		
Amount in (a)(1) institutional dollars 5 0.00	Amount in (a)(2) dollars, if applicable $\$ 0.00$	Amount in (a)(3) dollars, if applicable \$ 0.00	
Explanatory Notes			
Explanatory Notes			/
Replacing lost revenue from all so	urces. ue FAQs (March 19, 2021) for more information regarding who	nt may be appropriately included in an estimate of lost reven	
Replacing lost revenue from all so Please see the Department's HEERF Lost Revenu		nt may be appropriately included in an estimate of lost reven Amount in (a)(3) dollars, if applicable \$ 0.00	
Replacing lost revenue from all so lease see the Department's HEERF Lost Revenu	ue FAQs (March 19, 2021) for more information regarding who Amount in (a)(2) dollars, if applicable	Amount in (a)(3) dollars, if applicable	
Replacing lost revenue from all so lease see the Department's HEERF Lost Revenu amount in (a)(1) institutional dollars 6 0.00	ue FAQs (March 19, 2021) for more information regarding who Amount in (a)(2) dollars, if applicable	Amount in (a)(3) dollars, if applicable	
Replacing lost revenue from all so Please see the Department's HEERF Lost Revenue Amount in (a)(1) institutional dollars \$0.00	ue FAQs (March 19, 2021) for more information regarding who Amount in (a)(2) dollars, if applicable \$ 0.00	Amount in (a)(3) dollars, if applicable	ue.
Replacing lost revenue from all so Please see the Department's HEERF Lost Revenue Amount in (a)(1) institutional dollars 0.00 Explanatory Notes Other Uses of (a)(1) Institutional Manount in (a)(1) institutional dollars	ue FAQs (March 19, 2021) for more information regarding who Amount in (a)(2) dollars, if applicable \$ 0.00	Amount in (a)(3) dollars, if applicable	ue.
Replacing lost revenue from all so lease see the Department's HEERF Lost Revenue mount in (a)(1) institutional dollars 0.000 Explanatory Notes Other Uses of (a)(1) Institutional formula (a)(1) institutional formula (a)(1) institutional dollars	ue FAQs (March 19, 2021) for more information regarding who Amount in (a)(2) dollars, if applicable \$ 0.00	Amount in (a)(3) dollars, if applicable	nue.
Replacing lost revenue from all so Please see the Department's HEERF Lost Revenue from all so amount in (a)(1) institutional dollars 5 0.00 Explanatory Notes Other Uses of (a)(1) Institutional follows from the control of the cont	ue FAQs (March 19, 2021) for more information regarding who Amount in (a)(2) dollars, if applicable \$ 0.00	Amount in (a)(3) dollars, if applicable	ue.
Replacing lost revenue from all so Please see the Department's HEERF Lost Revenue Amount in (a)(1) institutional dollars \$0.00 Explanatory Notes Other Uses of (a)(1) Institutional In	Amount in (a)(2) dollars, if applicable \$ 0.00 Portion funds.	Amount in (a)(3) dollars, if applicable \$ 0.00	nue.
Replacing lost revenue from all so Please see the Department's HEERF Lost Revenue Amount in (a)(1) institutional dollars \$0.00 Explanatory Notes Other Uses of (a)(1) Institutional Manount in (a)(1) institutional dollars \$0.00	ue FAQs (March 19, 2021) for more information regarding who Amount in (a)(2) dollars, if applicable \$ 0.00	Amount in (a)(3) dollars, if applicable	nue.

Annual Institutional Expenditures for each Program

Amount in (a)(1) institutional dollars
\$0.00 \$0.00 \$0.00

Total of Institutional Annual Expenditures

Amount in all institutional dollars
\$0.00



Enrollment - Academic

10) Provide the unduplicated count of students who were enrolled at least once as a degree/certificate seeking student within the reporting period and their enrollment status at the end reporting period. The three statuses (completed, withdrawn, and still enrolled) need to add up to the total number of students enrolled.

Enrollment status for all degree/certificate-seeking students for the current reporting period

a) Complete the following table for the applicable reporting period

	Number of degree/certificate seeking students	Number of degree/certificate seeking students who completed a program at your institution during the reporting period	Number of degree/certificate seeking students who did not complete during the reporting period but were still enrolled at your institution (i.e., last enrollment record at the end of the reporting period is not a withdraw record)	Number of degree/certificate seeking students who did not complete and withdrew from your institution (i.e., no completion record during the reporting period and the last enrollment record at the end of the reporting period is a withdraw record)
Academic level UNDERGRADUATE STUDENTS For students in both undergraduate and graduate categories, classify as a graduate student	Number	Number	Number	Number
	3,070	1,066	1,685	319
Academic level GRADUATE STUDENTS For students in both undergraduate and graduate categories, classify as a graduate student	Number	Number	Number	Number
	6,083	2,004	3,311	768
Pell grant status (undergraduates only) PELL GRANT RECIPIENTS Designate the student as a Pell grant recipient if the student was a Pell grant recipient at any time within the applicable reporting period	Number	Number	Number	Number
	926	310	540	76
Pell grant status (undergraduates only) NON-PELL GRANT RECIPIENTS Designate the student as a Pell grant recipient if the student was a Pell grant recipient at any time within the applicable reporting period	Number	Number	Number	Number
	2,144	756	1,145	243
Enrollment intensity PART-TIME For students who had multiple enrollment intensities, classify as full-time	Number	Number	Number	Number
	4,643	1,585	2,712	346
Enrollment intensity FULL-TIME For students who had multiple enrollment intensities, classify as full-time	Number	Number	Number	Number
	4,510	1,485	2,284	741

Enrollment - Race

Provide the unduplicated count of students who were enrolled at least once as a degree/certificate seeking student within the reporting period and their enrollment status at the end reporting period. The three statuses (completed, withdrawn, and still enrolled) need to add up to the total number of students enrolled.

Enrollment status for all degree/certificate-seeking students for the current reporting period

a) Complete the following table for the applicable reporting period

	Number of degree/certificate seeking students	Number of degree/certificate seeking students who completed a program at your institution during the reporting period	Number of degree/certificate seeking students who did not complete during the reporting period but were still enrolled at your institution (i.e., last enrollment record at the end of the reporting period is not a withdraw record)	Number of degree/certificate seeking students who did not complete and withdrew from your institution (i.e., no completion record during the reporting period and the last enrollment record at the end of the reporting period is a withdraw record)
Race/ethnicity (IPEDS categories) AMERICAN INDIAN OR ALASKA NATIVE	Number	Number	Number	Number
	21	8	11	2
Race/ethnicity (IPEDS categories) ASIAN	Number	Number	Number	Number
	370	153	175	42
Race/ethnicity (IPEDS categories) BLACK OR AFRICAN AMERICAN	Number	Number	Number	Number
	2,207	707	1.156	344
Race/ethnicity (IPEDS categories) HISPANIC/LATINO	Number	Number	Number	Number
	662	215	348	99
Race/ethnicity (IPEDS categories) NATIVE HAWAIIAN OR OTHER PACIFIC ISLANDER	Number	Number	Number	Number
	18	6	8	4
Race/ethnicity (IPEDS categories) WHITE	Number	Number	Number	Number
	4,417	1,656	2,323	438
Race/ethnicity (IPEDS categories) TWO OR MORE RACES	Number	Number	Number	Number
	298	88	175	35
Race/ethnicity (IPEDS categories) RACE/ETHNICITY UNKNOWN	Number	Number	Number	Number
	1,151	235	793	123
Race/ethnicity (IPEDS categories) NONRESIDENT ALIEN	Number	Number	Number	Number
	9	2	7	O

Enrollment - Gender/Age

10) Provide the unduplicated count of students who were enrolled at least once as a degree/certificate seeking student within the reporting period and their enrollment status at the end reporting period. The three statuses (completed, withdrawn, and still enrolled)

need to add up to the total number of students enrolled. Enrollment status for all degree/certificate-seeking students for the current reporting period Complete the following table for the applicable reporting period Number of Number of degree/certificate degree/certificate seeking students who did not seeking students who did not complete and Number of complete during withdrew from degree/certificate the reporting vour institution seeking students Number of period but were (i.e., no who completed a degree/certificate still enrolled at completion program at your your institution seeking students record during the institution during (i.e., last reporting period the reporting enrollment record and the last period at the end of the enrollment record reporting period at the end of the is not a withdraw reporting period record) is a withdraw record) Number 5,044 Numbe 1,745 Number 576 Number 2,723 Gender (IPEDS categories) WOMEN Number 4.109 Numbe 1.325 Number 2.273 Gender (IPEDS categories) 511 MEN Number Number Number 3,305 Age (IPEDS categories) 6,201 831 AGES 25 AND OLDER Number 1,004 Number 2,949 Number Number Age (IPEDS categories) 1.690 255 **AGES 24 AND YOUNGER** Age (IPEDS categories) Number 3 Number Number Number AGE NOT AVAILABLE IN ADMINISTRATIVE RECORDS (E.G., IPEDS, FAFSA, ETC.)

FTE Positions

11) Provide the number of full-time equivalent (FTE) positions as of the listed reporting dates by IPEDS categories. (The number of FTE positions includes all staff regardless of whether the position is funded by Federal, State, local, or other funds—including instructional and non-instructional staff and contractors—and equals the sum of the number of full-time positions plus the full-time equivalent of the number of part-time positions).

Instructional Staff

An occupational category that is comprised of staff who are either: 1) Primarily Instruction or 2) Instruction combined with research and/or public service. The intent of the Instructional Staff category is to include all individuals whose primary occupation includes instruction at the institution.

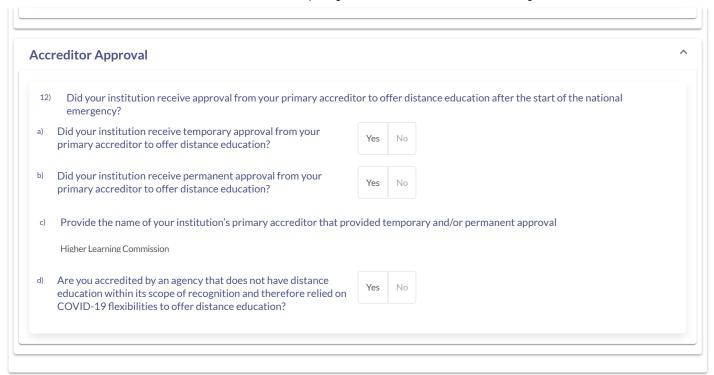
Full-time equivalent (FTE) positions as of November 1, 2022

361

Non-Instructional Staff

Full-time equivalent (FTE) positions as of November 1, 2022

458



Website Policies | API Documentation | Glossary | About the Data | Grantee Help | Data Download

ED.gov